

ROHS

Micro Commercial Components

Micro Commercial Components 20736 Marilla Street Chatsworth CA 91311

Phone:(818) 701-4933 Fax: (818) 701-4939

GBJ50005 THRU GBJ5010

Features

- Lead Free Finish/Rohs Compliant (Note1) ("P"Suffix designates Compliant. See ordering information)
- Low forward voltage drop, high current capability.
- Ideal for printed circuit board
- Epoxy meets UL 94 V-0 flammability rating
- Moisture Sensitivity Level 1

Maximum Ratings

- Mounting Torgue: 5 in-lbs Maximum
- Operating Temperature: -55°C to +150°C
- Storage Temperature: -55°C to +150°C
- UL Recognized File # E165989
- High Case Dielectric Strength of 2500 V_{RMS}

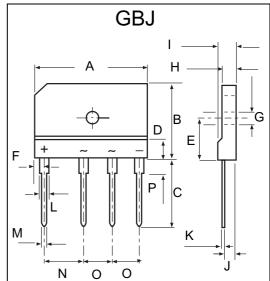
MCC	Device	Maximum	Maximum	Maximum
Catalog	Marking	Reccurrent RMS		DC
Number		Peak Reverse	Voltage	Blocking
		Voltage		Voltage
GBJ50005	GBJ50005	50V	35V	50V
GBJ5001	GBJ5001	100V	70V	100V
GBJ5002	GBJ5002	200V	140V	200V
GBJ5004	GBJ5004	400V	280V	400V
GBJ5006	GBJ5006	600V	420V	600V
GBJ5008	GBJ5008	800V	560V	800V
GBJ5010	GBJ5010	1000V	700V	1000V

Electrical Characteristics @ 25°C Unless Otherwise Specified

Average Forward Current	I _{F(AV)}	50 A	Tc = 100°C	
Peak Forward Surge Current	I _{FSM}	400A	8.3ms, sine wave	
Maximum Instantaneous Forward Voltage	V _F	1.1V	I _{FM} = 25 A T _J = 25°C	
Maximum DC Reverse Current At Rated DC Blocking Voltage	I _R	10 μΑ	T _J = 25°C	
Typical thermal resistance	R _{thJC}	0.8°C/W		

Notes: 1. High Temperature Solder Exemption Applied, see EU Directive Annex Notes $\,7\,$

50 Amp Glass Passivated Bridge Rectifier 50 to 1000 Volts



DIMENSIONS						
	INCHES		ММ			
DIM	MIN	MAX	MIN	MAX	NOTE	
Α	1.170	1.190	29.70	30.30		
В	.780	.800	19.70	20.30		
C	.670	.710	17.00	18.00		
D	.019	.019	4.70	4.90		
Е	.430	.440	10.80	11.20		
F	.090	.110	2.30	2.70		
G	.120	.130	3.10	3.40		
Н	.130	.150	3.40	3.80		
ı	.170	.190	4.40	4.80		
J	.100	.110	2.50	2.90		
K	.020	.030	0.60	0.80		
L	.080	.090	2.00	2.40		
M	.040	.040	0.90	1.10		
N	.390	.400	9.80	10.20		
0	.290	.300	7.30	7.70		
Р	.150	.170	3.80	4.20		
Case Type						



RATING AND CHARACTERISTIC CURVES GBJ50005 thru GBJ5010

Micro Commercial Components

FIG1:lo-Tc Curve

FIG2:Surge Forward Current Capadility

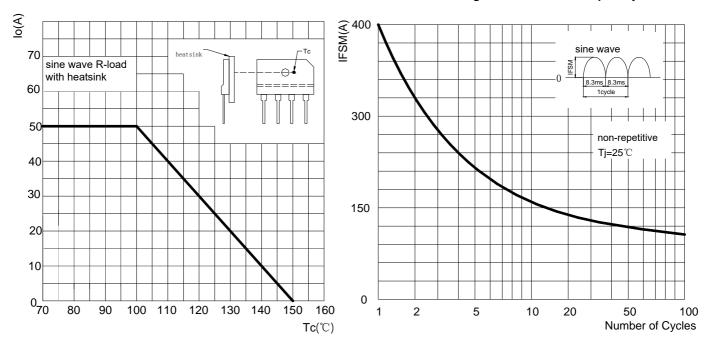
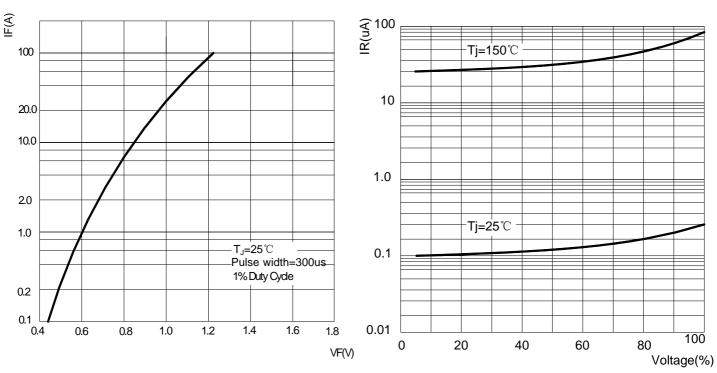


FIG.3: TYPICAL FORWARD CHARACTERISTICS

FIG4:TYPICAL REVERSE CHARACTERISTICS





Ordering Information:

Device	Packing
Part Number-BP	Bulk: 1.5K/Ctn

IMPORTANT NOTICE

Micro Commercial Components Corp. reserves the right to make changes without further notice to any product herein to make corrections, modifications, enhancements, improvements, or other changes. **Micro Commercial Components Corp.** does not assume any liability arising out of the application or use of any product described herein; neither does it convey any license under its patent rights, nor the rights of others. The user of products in such applications shall assume all risks of such use and will agree to hold **Micro Commercial Components Corp.** and all the companies whose products are represented on our website, harmless against all damages.

LIFE SUPPORT

MCC's products are not authorized for use as critical components in life support devices or systems without the express written approval of Micro Commercial Components Corporation.

CUSTOMER AWARENESS

Counterfeiting of semiconductor parts is a growing problem in the industry. Micro Commercial Components (MCC) is taking strong measures to protect ourselves and our customers from the proliferation of counterfeit parts. MCC strongly encourages customers to purchase MCC parts either directly from MCC or from Authorized MCC Distributors who are listed by country on our web page cited below. Products customers buy either from MCC directly or from Authorized MCC Distributors are genuine parts, have full traceability, meet MCC's quality standards for handling and storage. MCC will not provide any warranty coverage or other assistance for parts bought from Unauthorized Sources. MCC is committed to combat this global problem and encourage our customers to do their part in stopping this practice by buying direct or from authorized distributors.